

# Eddy House

► <u>Mission</u>: Eddy House works with homeless and atrisk youth to develop life and job skills necessary for sustainable independence

► <u>Vision</u>: End youth homelessness in Northern Nevada

► Target Population: 18-24 years old

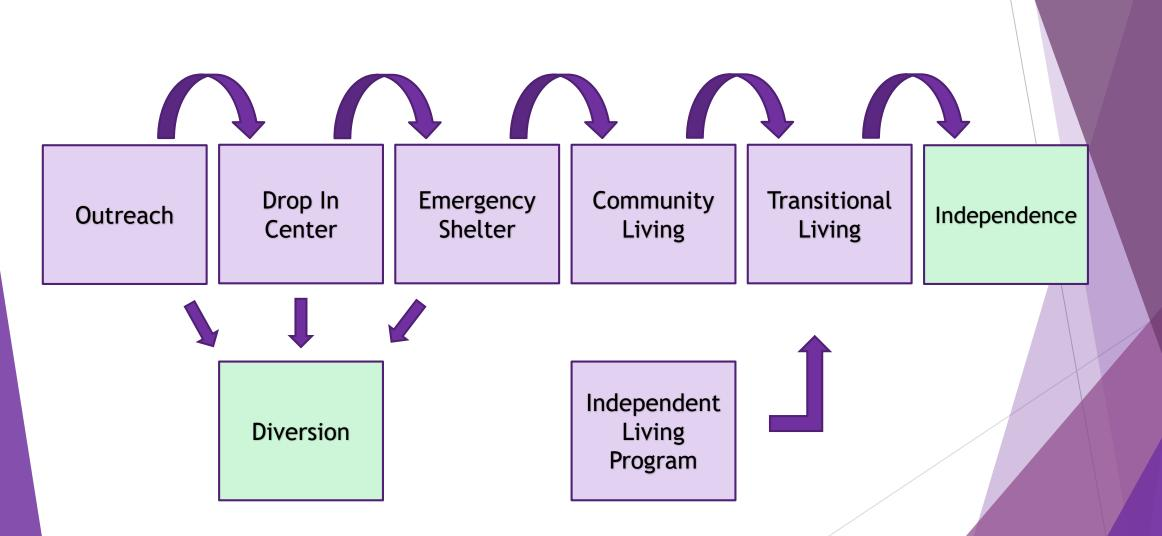
### Values

- ▶ Collaboration
  - ► Engage our community and clients
- Dignity
  - ► Treat everyone with equal respect, service, and opportunity
- ► Grit
  - ▶ Do what it takes to empower each client to thrive
- ▶ Hope
  - ► Today is an opportunity to improve upon yesterday
- Kindness
  - ► All Day, Every Day


### Timeline

- ▶ 2011: Lynette Eddy founded Eddy House
- ▶ 2015: Drop-In Center on 6<sup>th</sup> Street
- ➤ 2020: Emergency Shelter, Community Living, and Transitional Housing
- ▶ 2021: Street Outreach Program
- ➤ 2022: Research Based Programming, Diversion and Independent Living Home

#### **Programs and Services**



### Outreach



### Outreach

- Street Outreach
  - ► Encampments, Motels, Apartments
    - ▶ Provide fruit, snacks, warm clothing, hand warmers, etc.
    - ▶ Information about Eddy House services
- ▶ Partner Outreach
  - ► Cares Campus, Justice System, partnering shelters
- Community Awareness
- Diversion Efforts

# Drop In Center



### Drop In Center

- Essential Services
  - **▶** Showers
  - ► Pantry Bags
  - ► Mail Service
  - ► Case Management
  - ▶ Meals
  - ► Clothing Closet

- ▶ Therapy
- ► Access to Programs
- ► Laundry Vouchers
- ► Medical Room
- ► Computer Lab
- Essential Supplies

# **Emergency Shelter**



# **Emergency Shelter**

- Overnight Shelter
  - ► Reserved Daily
  - ► No Sobriety Requirements
  - ▶ On call support
- Capacity
  - ▶ 27 Men
  - ▶ 4 Women
  - ► Additional Cots Available

Community Living





# Community Living

- Capacity
  - ▶ 23 Men
  - ▶ 6 Women
- ► 6-month Program
  - ► Higher Expectations and Level of Commitment
  - ► Sober Living Environment
  - ► Case Management and Client Success Plan

# Community Living Holistic Program

| Career/Finance |                               |  |  |
|----------------|-------------------------------|--|--|
|                | Employment                    |  |  |
|                | Resume/Application            |  |  |
|                | GED                           |  |  |
|                | Skill Training/Education Plan |  |  |
|                | Bank Account                  |  |  |
|                | Savings                       |  |  |
|                | Credit                        |  |  |
|                | Money Management/Budget       |  |  |
|                | Knowledge of Resources        |  |  |


| Housing/Transportation |                           |  |
|------------------------|---------------------------|--|
|                        | Reference/Cosigner        |  |
|                        | Sample Rental Application |  |
|                        | Back-Up Plan              |  |
|                        | Knowledge of Resources    |  |
|                        | Mode of Transportation    |  |
|                        | Driver's License          |  |
|                        | Insurance                 |  |

| Ess | ential Documents     |
|-----|----------------------|
|     | Birth Certificate    |
|     | ID                   |
|     | Social Security Card |
|     | Identity Security    |
|     |                      |

| Community |                                  |  |
|-----------|----------------------------------|--|
|           | Supportive Adults                |  |
|           | Bio Family                       |  |
|           | Healthy and Stable Relationships |  |
|           | Peer Circle                      |  |
|           | Registered to Vote               |  |
|           | Spiritual Support/Church         |  |
|           | Heritage/Ethnicity               |  |
|           |                                  |  |

| Self-Care                          |  |  |
|------------------------------------|--|--|
| ☐ Insurance                        |  |  |
| ☐ Primary/Mental Health/Dental     |  |  |
| Provider                           |  |  |
| ☐ Prescriptions                    |  |  |
| ☐ Navigating Legal Issues          |  |  |
| ☐ Personal Hygiene                 |  |  |
| ☐ Cooking/Homelife                 |  |  |
| ☐ Healthy Recreation and Self-Care |  |  |
| ☐ Fitness/Nutrition                |  |  |
| ☐ Coping Skills                    |  |  |

# Transitional Living



# Transitional Living

- ► Capacity for 10
  - ▶8 Men
  - ▶ 2 Women
- ▶ 2-Year Transitional Housing Program
  - ▶ Program Service Fee
  - ► Case Management Check-In
- ► Aftercare Follow Up

# Independent Living Home

- ► Homeless Prevention
  - ► Capacity for 6 residents
  - ► Aged Out Foster Youth
- ▶ Under 12 Months
- Programming takes place at Eddy House
- Program Specific Case Management

### **2021 Data**

- ➤ 374 Unique Individuals Served
  - ▶ 216 New

- When clients became homeless:
  - ▶ Before 18: 44%
  - **► 18-21:** 48%
  - **►** 22+: 8%

▶ 48% of Clients attest their previous living situation was unsafe

Where client slept the previous night:

► Couch Surfing: 31%

► Home: 23%

► Street: 31%

### **2021 Data**

- Resources Given
  - ▶ 5,019 Showers
  - ▶ 12,420 Bed Nights
  - ▶ 11,104 Meals
  - ▶ 1,223 Buss Passes
  - ▶ 174 Uber/Lyft
  - ▶ 1,511 Clothing Closet Visits
- ▶ 35% of clients had been in Foster Care
- ▶ 64% of clients have their diploma or HSE

### 2021 Successes

- Emergency Shelter
  - ▶ 38% Entered Community Living Program or other housing
- Community Living
  - ▶ 45% successfully exited
  - ▶ Most clients were successful upon their second attempt
- ► Transitional Living
  - ▶ 70% moved to permanent housing
  - ▶ 30% were referred to other services

### 2022 Data Trends

- Community Living
  - ▶ 71% Successfully Exited
- ► Transitional Living
  - ▶ 100% Successfully Exited
- ▶ New Clients Served Since January 1: 61
- ► Total Clients Served Since January 1: 170

### Challenges of Homeless Youth

- ▶ 59% Abused, Neglected, or Assaulted as a child
- ▶ 55% Physically or Sexually Assaulted as an adult
- ▶ 10% Report being trafficked (reality 20%)
- ▶ 35% of clients had been in Foster Care
- ▶ 64% of clients have their diploma or HSE

### Substance Use

- ▶ 85% of clients use substances
- Of those who use substances
  - ▶ 95% use marijuana
  - ▶ 90% use alcohol
  - ▶ 20% use methamphetamine
  - ▶ 10% use opioids (by choice)
  - ▶ 5% use other substances (hallucinogens, inhalants, prescription abuse, etc.)
- ► The longer an individual is homeless, the increased likelihood of substance misuse

#### Mental & Behavioral Health

- ► 40% of clients self-report a mental health disability
  - > 75% is the estimate of our Therapist
- ▶ 8% of our clients receive Psychiatric Referrals
  - ► Half of whom will need Permanent Supportive Housing
- ▶ 10% of our clients receive medication referral
- ► Most all show signs of trauma

### How You Can Help

- ► Call us when you see homeless youth in the community!
  - **>** 775-686-6244
- ▶ Volunteer
- ▶ Donate a Meal
- ► Host a fundraiser
- ▶ Join our Hope Team
- ► Come on a tour

**BUS PASSES** BIRTH CERTIFICATES FOOD STAMPS **OVERNIGHT SERVICES** GYM **NUTRITION CLASSES** COMPUTER LAB **EDUCATION ASSISTANCE MENTORS** TUTORING WORKFORCE DEVELOPMENT **NEVADA ID SUPPORT** LAUNDRY SERVICES HYGIENE SUPPLIES SAFE PLACE CHILL ZONE MAIL RESUME CLASSES MUSIC, ART, GAMES BATHROOMS / HOUSE LIFE SKILLS CLOTHING **GROUPS** TRANSITIONAL HOUSING HOT MEALS COUNSELING SHOWERS DENTAL ASSISTANCE INSURANCE/MEDICAID BEDS CASE MANAGEMENT TO-GO BAGS MEDICAL ASSISTANCE